Sunmodule^{*} Protect **SW 275-280 MONO BLACK**





TUV Power controlled: Lowest measuring tolerance in industry



Every component is tested to meet 3 times IEC requirements



Designed to withstand heavy accumulations of snow and ice



Sunmodule Protect: Positive performance tolerance



30-year linear performance warranty and 10-year product warranty



Glass with anti-reflective coating

World-class quality

Fully-automated production lines and seamless monitoring of the process and material ensure the quality that the company sets as its benchmark for its sites worldwide.

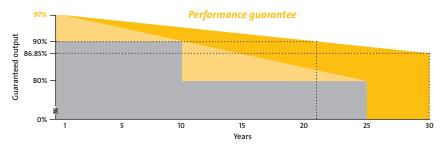
Innovative glass technologies make extremely weather-resistant and robust solar modules possible. The Sunmodule Protect offers higher mechanical resilience and a longer service life, and still weighs the same as the Sunmodule Plus.

The positive power tolerance guarantees utmost system efficiency. Only modules achieving or exceeding the designated nominal power in performance tests are dispatched. The power tolerance ranges between -0 Wp and +5 Wp.

SolarWorld is setting new standards with the ground-breaking 30-year linear performance guarantee: a maximum degradation of just 0.35% p.a. provides guaranteed module performance of 90% after 21 years, and 86.85% after 30 years.*


30-year linear performance guarantee

- Linear performance guarantee for SolarWorld Sunmodule Protect
- Linear performance guarantee for SolarWorld Sunmodule Plus
- Competitor's tiered performance guarantee



* Solar cells manufactured in U.S.A. or Germany. Modules assembled in U.S.A. ** in accordance with the applicable SolarWorld Limited Warranty at purchase. www.solarworld.com/warranty

solarworld.com





....







Sunmodule^{*} Protect **SW 275-280 MONO BLACK**



*STC: 1000W/m², 25 °C, AM 1.5

Heat treated glass (EN 61215)

Heat treated glass (EN 61215)

Black anodized aluminum

47.4 lbs (21.5 kg)

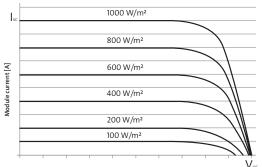
PERFORMANCE UNDER STANDARD TEST CONDITIONS (STC)*

		SW 275	SW 280	
Maximum power	P _{max}	275 Wp	280 Wp	
Open circuit voltage	V _{oc}	39.4 V	39.5 V	
Maximum power point voltage	V _{mpp}	31.0 V	31.2 V	
Short circuit current	I _{sc}	9.58 A	9.71 A	
Maximum power point current	Impp	8.94 A	9.07 A	
Module efficiency	η _m	16.40 %	16.70 %	

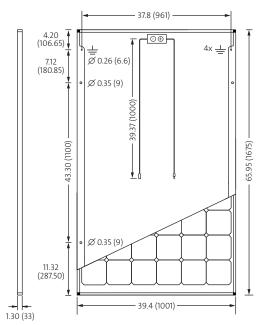
PERFORMANCE AT 800 W/M², NOCT, AM 1.5

		SW 275	SW 280	
Maximum power	P _{max}	203.1 Wp	207.2 Wp	
Open circuit voltage	V _{oc}	35.7 V	35.8 V	
Maximum power point voltage	V _{mpp}	28.1 V	28.3 V	
Short circuit current	I _{sc}	7.75 A	7.85 A	
Maximum power point current	I _{mpp}	7.22 A	7.33 A	

Minor reduction in efficiency under partial load conditions at 25 °C: at 200 W/m², 100% of the STC efficiency (1000 W/m²) is achieved.



Module voltage [V]



COMPONENT MATERIALS

Cells per module	60	Front
Cell type	Monocrystalline	Rear
Cell dimensions	6.17 in x 6.17 in	Frame
Cell almensions	(156.75 x 156.75 mm)	Weight

THERMAL CHARACTERISTICS

NOCT	48 °C	Power sorting		-0 Wp/+5 Wp	
TCI _{sc}	0.044 % / °C	J-Box		IP65	
TCV _{oc}	-0.31 % / °C	Connector		PV wire per UL4703	
TCP _{mpp}	-0.43 % / °C	Connector	with H	with H4/UTX connectors	
Operating temp	-40 to +85 °C	Module fire perfo	rmance	(UL 1703) Type 3	

PARAMETERS FOR OPTIMAL SYSTEM INTEGRATION

Maximum system voltage SC II / NEC		1000 V	
Maximum reverse current		25 A	
Number of bypass dic	odes	3	
Design loads*	Two rail system	113 psf downward, 64 psf upward	
Design loads*	Three rail system	178 psf downward, 64 psf upward	
Design loads*	Edge mounting	178 psf downward, 41 psf upward	

* Please refer to the Sunmodule installation instructions for the details associated with these load cases.



 Compatible with both "Top-Down" and "Bottom" mounting methods

ADDITIONAL DATA

• \Left Grounding Locations: - 4 locations along the length of the module in the extended flange.

All units provided are imperial. SI units provided in parentheses. SolarWorld AG reserves the right to make specification changes without notice.

SW-01-7550US 161006