THE

DUOMAXtwin

HALF-CELL DUAL GLASS 60 LAYOUT MODULE



MONOCRYSTALLINE MODULE

315-340W

POWER OUTPUT RANGE

19.9%

MAXIMUM EFFICIENCY

0~+5W

POSITIVE POWER TOLERANCE

Founded in 1997, Trina Solar is the world's leading total solutions provider for solar energy. With local presence around the globe, Trina Solar is able to provide exceptional service to each customer in each market and deliver our innovative, reliable products with the backing of Trina as a strong, bankable brand. Trina Solar now distributes its PV products to over 100 countries all over the world. We are committed to building strategic, mutually beneficial collaborations with installers, developers, distributors and other partners in driving smart energy together.

Comprehensive Products And System Certificates

IEC61215/IEC61730

ISO 9001: Quality Management System
ISO 14001: Environmental Management System
ISO14064: Greenhouse gases Emissions Verification
OHSAS 18001: Occupation Health and Safety
Management System


















PRODUCTS
TSM-DEG6MC(II)

POWER RANGE 315-340W





High power mono perc

- Combined with MBB technology, maximum 340W
- Reduce BOS cost with higher power bin and 1500V system voltage



Half-cell design brings higher efficiency

- Half-Cell layout (120 monocrystalline)
- Low thermal coefficients for greater energy production at high operating temperature
- Low cell connection power loss due to half-cell layout (120 monocrystalline)



Highly reliable due to stringent quality control

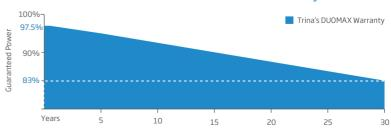
- Over 30 in-house tests (UV, TC, HF etc)
- Internal test requirement of Trina more stringent than certification authority
- 100% EL double inspection



Certified to withstand the most challenging load conditions

- 2400 Pa negative load
- 2400 Pa positive load
- * 2400/2400 is the measured load, and the safety factor is 1.5 times

Trina Solar's DUOMAX Performance Warranty



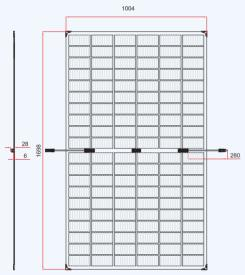
From the 2nd year to the 30th year, the average annual power decline will be no more than 0.5%.



DIMENSIONS OF PV MODULE(mm)

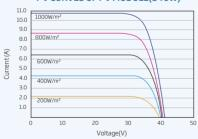
8691

Front View

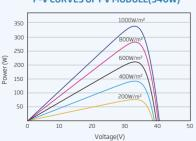


Back View

I-V CURVES OF PV MODULE(340W)



P-V CURVES OF PV MODULE(340W)



ELECTRICAL DATA (STC)

Peak Power Watts-PMAX (Wp)*	315	320	325	330	335	340
Power Output Tolerance-PMAX (W)			0 ~	+5		
Maximum Power Voltage-VMPP (V)	32.9	33.2	33.5	33.8	34.1	34.4
Maximum Power Current-IMPP (A)	9.58	9.58	9.67	9.76	9.83	9.89
Open Circuit Voltage-VOC (V)	40.0	40.2	40.4	40.6	40.8	41.0
Short Circuit Current-ISC (A)	10.15	10.20	10.25	10.30	10.35	10.40
Module Efficiency η m (%)	18.5	18.8	19.1	19.4	19.7	19.9

STC: Irradiance 1000W/m², Cell Temperature 25°C, Air Mass AM1.5. *Measuring tolerance: ±3%.

BI-FACIAL OUTPUT - Backside Power Gain

10%	Power Output(W) Module Efficiency(%)	347 20.3	352 20.6	358 21.0	363 21.3	369 21.6	374 21.9
15%	Power Output(W) Module Efficiency(%)	362 21.2	368 21.6	374 21.9	380 22.3	385 22.6	391 22.9
25%	Power Output(W) Module Efficiency(%)	394 23.1	400 23.5	406 23.8	413 24.2	419 24.6	425 24.9

ELECTRICAL DATA (NMOT)

Maximum Power-P _{MAX} (Wp)	238	241	245	249	253	256
Maximum Power Voltage-V _{MPP} (V)	31.1	31.4	31.6	31.9	32.2	32.5
Maximum Power Current-IMPP (A)	7.64	7.69	7.75	7.80	7.84	7.89
Open Circuit Voltage-Voc (V)	38.1	38.3	38.5	38.7	38.9	39.1
Short Circuit Current-Isc (A)	8.18	8.23	8.27	8.31	8.35	8.39

NMOT: Irradiance at 800W/m², Ambient Temperature 20°C, Wind Speed 1m/s.

MECHANICAL DATA

Solar Cells	Monocrystalline
Cell Orientation	120 cells (6 × 20)
Module Dimensions	1698 × 1004 × 6 mm (66.85 × 39.53 × 0.24 inches),
	$1702 \times 1008 \times 6$ mm with edgebanding ($67.01 \times 39.69 \times 0.24$ inches),
	$1704 \times 1010 \times 7.6$ mm with corner ($67.09 \times 39.76 \times 0.30$ inches),
Weight	24.6 kg (54.2 lb)
Front Glass	2.5 mm (0.10 inches), High Transmission, AR Coated Heat Strengthened Glass
Encapsulant Material	POE / EVA
Back Glass	2.5 mm (0.10 inches), Heat Strengthened(White Grid Glass)
Frame	Frameless
J-Box	IP 68 rated
	Photovoltaic Technology Cable 4.0mm² (0.006 inches²),
Cables	Portrait: 280/280 mm(11.02/11.02 inches),
	Landscape: 1700/1700 mm(66.93/66.93 inches)
Connector	MC4 EVO2 / TS4

TEMPERATURE RATINGS

NMOT(Nominal Module Operating Temperature)	41°C (±3°C)
Temperature Coefficient of PMAX	- 0.35%/℃
Temperature Coefficient of Voc	- 0.25%/℃
Temperature Coefficient of Isc	0.04%/℃

(DO NOT connect Fuse in Combiner Box with two or more strings in parallel connection)

MAXIMUM RATINGS

Operational Temperature	-40~+85℃
Maximum System Voltage	1500V DC (IEC) 1500V DC (UL)
	1300 (02)
Max Series Fuse Rating*	20A / 25A

* 20A Default / 25A upon special request

WARRANTY

10 year Product Workmanship Warranty

30 year Linear Power Warranty

(Please refer to product warranty for details)

PACKAGING CONFIGURATION

Modules per box: 33 pieces

Modules per 40'container: 792 pieces



